WOMEN'S COLLEGE CENTEX 2016 INCLEMENT WEATHER PLAN

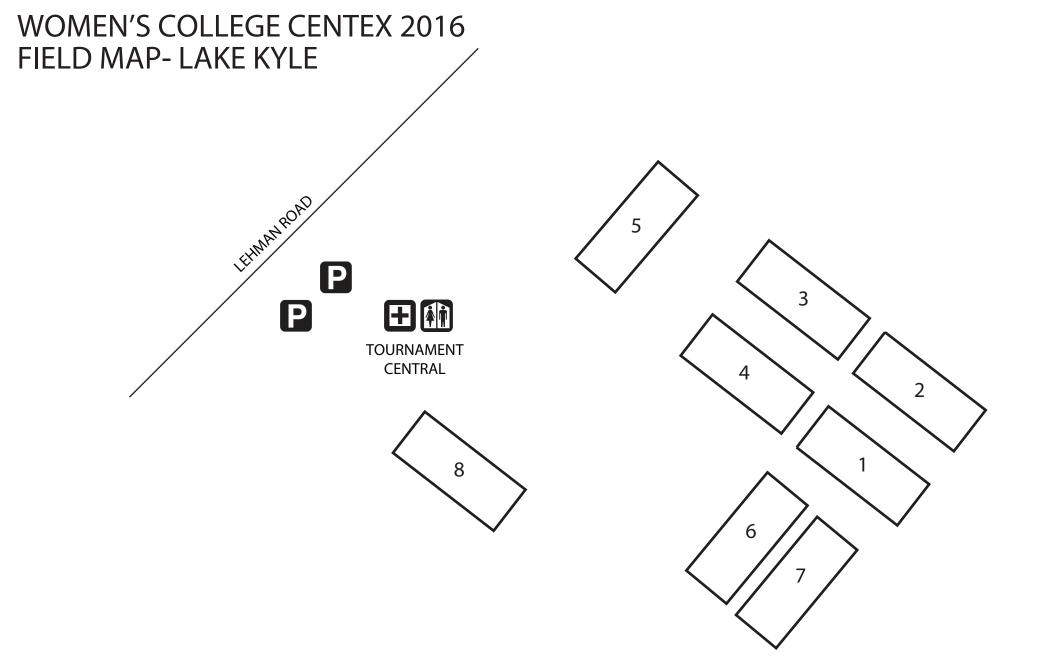
Northeast Metropolitan Park will make the final call about about the fields on Saturday morning around 5:00 AM. We will send an email out to team contacts and Tweet an update (@wlultimate).

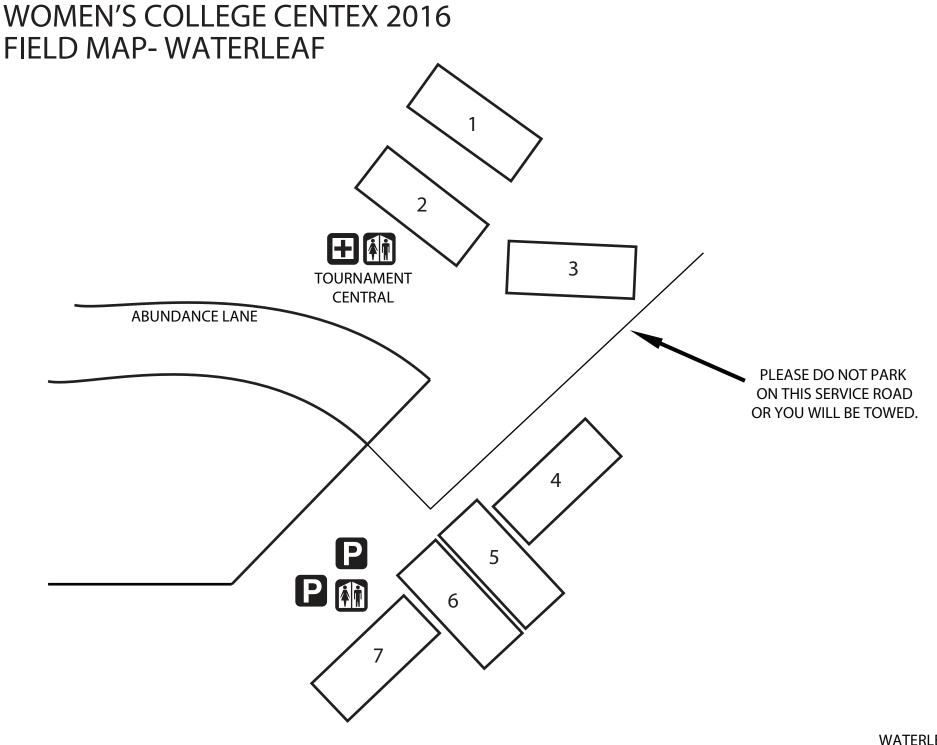
- 1. If Northeast Metropolitan Park is open, we will follow the "regular" schedule that is posted online with games starting at 9:00 AM and 11:00 AM.
- 2. If Northeast Metrpolitan Park is closed, we will follow this inclement weather plan. The "regular" schedule will be modified to have games starting at 10:00 AM and 12:00 PM. The competition schedule will remain the same, with the exception of games being pushed back one hour.

The chart below indicates which pools are playing at which locations on Saturday. Please check closely to see which inclement weather site you may be playing at. We will follow up with Sunday's plan on Saturday evening. If Northeast Metropolitan Park is closed on Saturday, it is possible that it will reopen for Sunday play.

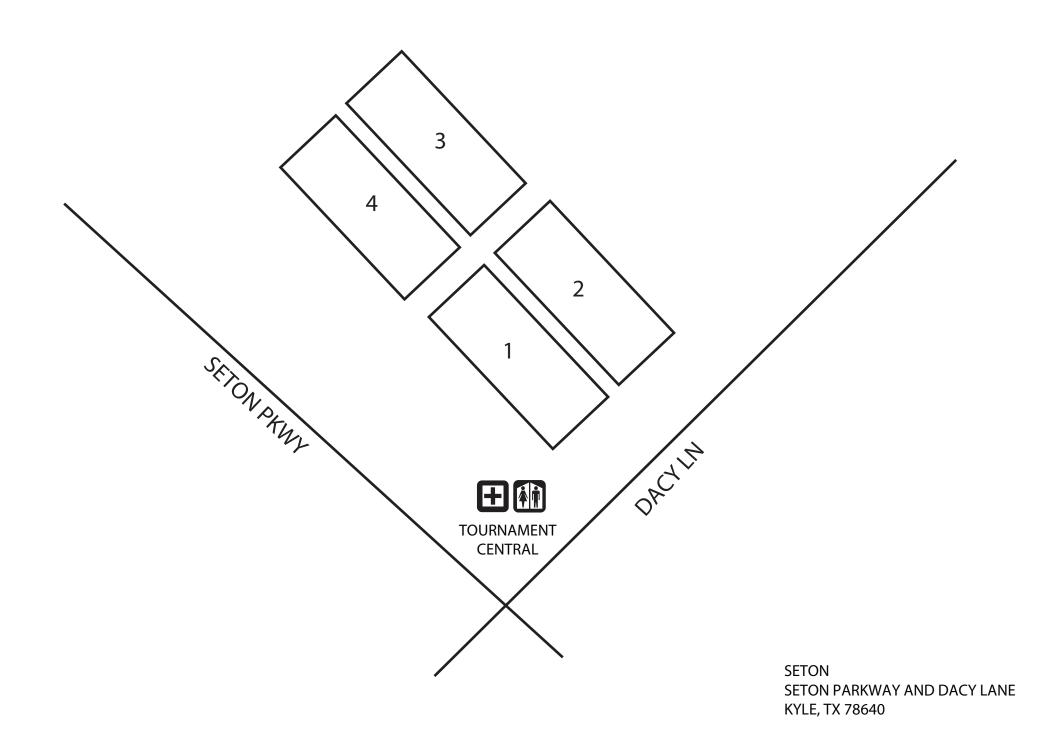
LAKE KYLE		WATERLEAF PARK		SETON	
POOLS A, B, D, E		POOLS C, F, I , J		POOLS G, H	
"REGULAR"	INCLEMENT	"REGULAR"	INCLEMENT	"REGULAR"	INCLEMENT
SCHEDULE	WEATHER	SCHEDULE	WEATHER	SCHEDULE	WEATHER
FIELD	FIELD	FIELD	FIELD	FIELD	FIELD
NUMBER	NUMBER	NUMBER	NUMBER	NUMBER	NUMBER
1	LK 1	5	WL 1	11	SETON 1
2	LK 2	8	WL 2	12	SETON 2
3	LK 3	15	WL 3	13	SETON 3
4	LK 4	16	WL 4	14	SETON 4
6	LK 6	17	WL 5		
7	LK 7	18	WL 6		
9	LK 8	10	WL 7		

In the event of inclement weather, the BBQ and Dance-Off will happen at Lake Kyle. BBQ service will take place from 6:30-8:00 PM, and the Dance-Off will take place at 7:00 PM. The field sites are all within 10 minutes of each other, so we encourage you to stick around for the festivities. If the "regular" schedule is in place, these festivities will happen at Northeast Metropolitan Park at their normally scheduled times.





WOMEN'S COLLEGE CENTEX 2016 FIELD MAP- SETON



WOMEN'S COLLEGE CENTEX 2016 MAP TO HOSPITAL (BACKUP SITE)

HOSPITAL Seton Medical Center Hays 6001 Kyle Pkwy Kyle, TX 78640 (512) 504-5000

Kyle Crossing A

158

DIRECTIONS FROM
WATERLEAF PARK
START HERE
Seton Medical
ODacy Ln & Seton Pkwy

2 12 min 5.8 miles

O Lake Kyle Park LAKE

KYLE

DIRECTIONS FROM

LAKE KYLE START HERE

WATERLEAF

PARK

Emergency Contact

In case of medical emergency, call 911.
Michelle Ng
(415) 215-0903

- 1. Head west on Abudance Ln toward Splender Cove (0.2 mi)
- 2. Turn left onto Japonica Ct (266 ft)
- 3. Turn right onto New Bridge Dr (0.6 mi)
- 4. Turn right onto Ranch to Market Rd 150 (1.7 mi)
- 3. Turn right onto Lehman Rd (1.6 mi)
- 4. Turn left onto Goforth Rd (0.5 mi)
- 5. Drive to Kyle Pkwy (0.5 mi)
- 6. Turn right onto Dacy Ln (0.2 mi)
- 7. Turn left onto Kyle Pkwy. Destination will be on the right (0.3 mi)

Hospital is across the street from the Seton field site (across Seton Pkwy).

Athletic trainers are available to assess injuries at Tournament Central. Ice is also available for injuries.